



SIEMENS

Versatile with Safety:

Type-Tested Components for Motor-Control-Center in Plug-In Design


SIVACON Features

- Type-tested standard modules (TTA)
- Standardized busbar position at the top of the cubicle
- 3- und 4-pole busbar system up to 7400 A
- Rated peak withstand current I_{pk} up to 375 kA
- Deep switchgear compartment for universal installation
- Modular structure of device compartments
- Single-front and back-to-back installation
- Cable lead-in from above or below
- Cable connection from the front or rear

The SIVACON low-voltage switchboard featuring plug-in design is an efficient standard solution for motor control centers. This version has clear advantages over the conventional fixed-mounted design and is particularly suitable for the chemical industry and other applications such as sewage treatment plants, waterworks etc.

- Ease of replacement without operating interruption
- Clear and compact design
 As a Motor-Control-Center, SIVACON
 is available throughout the world and can be used at all power levels up to 7400 A.

- Safety and proven quality for every system by type testing
- Siemens switchgear for reliable operation
- Worldwide presence with local production
- High flexibility for economical solutions



Your advantage: "SIVACON Technology Partners"

These are qualified and permanently audited switch board panel manufacturers, which Siemens has selected, close to you. This means that you always have the wealth of Siemens know-how at conditions that only a local supplier can offer. Fast, flexible and favorably priced.

Motor-Control-Center SIVACON in Plug-In Design

SIVACON for all applications in the low-voltage **Power Center** network I_n up to 7400 A l_{cw} up to 150 kA l_{pk} up to 375 kA **Main Distribution board** I_n up to 4000 A I_{cw} up to 100 kA I_{pk} up to 250 kA **Subdistribution board Motor-Control-Center** I_n up to 3200 A I_{cw} up to 80 kA l_n up to 3200 A l_{cw} up to 80 kA l_{pk} up to 200 kA I_{pk} up to 200 kA

 $\otimes \otimes$

Loads

 \otimes

(M)

(M)

(M)

Plug-In Design:

Plugged in Swiftly, Always Safe

The cubicles for motor and cable feeders in plug-in design are an efficient alternative to withdrawable-unit design. By virtue of the supply-side plug in contacts, the units provide the facility for quick interchangeability, without the switchboard having to be isolated. The SIVACON Plug-In design ensures excellent economy, reliability and versatility.

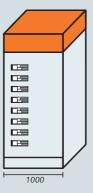
- High level of safety by virtue of type-tested standard modules (TTA)
- Supply-side plug-in contacts enable quick replacement
- Motor feeders up to 250 kW
- Outgoing cable feeders up to 630 A

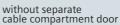
- Non-fused or fused protection
- High packing density (up to 22 feeders per cubicle)
- Protection against electric shock from plug-on bus system (optional)
- Lateral guides to ensure positive contact
- 400 mm wide cable connection compartment
- Control panel in the door (optional)
- Mounting plates for additional control devices
- Replacement of a feeder without switching off the switchboard

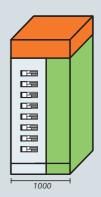
Cubicle Dimensions/Cubicle Structure

Plug-in modules up to 630 A/feeder Cable connection right-hand side





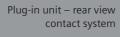





with separate cable compartment door



Plug-in unit module height 75 mm 11 kW with direct contactor non-fused





Plug-in unit module height 125 mm 45 kW with direct contactor non-fused



Plug-in unit module height 175 mm 45 kW with reversing contactor fused



Plug-on bus system

The plug-on bus system is located at the rear of the cubicle. It offers safeto-touch protection without additional shutters to live parts.

- Integrated protection against electric shock (optional)
- 3- and 4-pole versions
- Safe-to-touch (IP 20 B)
- Tap openings in a modular grid of 25 mm

Cable connection

- External power cable connection direct at the switching device
- Control circuits at terminals
- 400 mm wide cable connection compartment





Plug-on bus system Guide rails (short and long) on the left- and right-hand sides of the cubicle



Cable connection

Technical Data -

At a Glance

	Rated impulse withstand voltage (U _{imp}) Overvoltage category Pollution degree	8 kV		
		III	8 kV	
	Pollution degree	III		
		3		
Rated insulation-voltage (Ui)		1000 V		
Rated operational-voltage (U _e)		up to 690 V		
Rated currents (I _n)	Main horizontal busbars	Rated current	up to 7400 A	
Busbars (3-pole and 4-pole)		Rated peak withstand current (I _{pk})	up to 375 kA	
		Rated short-time withstand current (I _{cw})	up to 150 kA, 1 s	
			up to 120 kA, 3 s	
	Vertical busbars for	Rated current	up to 6300 A	
	circuit-breakers	Rated peak withstand current (I _{pk})	up to 250 kA	
		Rated short-time withstand current (I _{cw})	up to 100 kA, 1 s	
			up to 80 kA, 3 s	
,	Vertical busbars for	Rated current	up to 1400 A	
	fixed-mounted design	Rated peak withstand current (I _{pk})	up to 163 kA	
		Rated short-time with stand current (I_{cw})	up to 65 kA*, 1 s	
			up to 50 kA, 3 s	
,	Vertical busbars for	Rated current	up to 2100 A	
	in-line plug-in design (3NJ6)	Rated peak withstand current (I _{pk})	up to 110 kA	
		Rated short-time with stand current (I_{cw})	up to 50 kA*, 1 s	
	Vertical busbars for	Rated current	up to 1200 A	
	plug-in design	Rated peak withstand current (I _{pk})	up to 163 kA	
		Rated short-time with stand current (I_{cw})	up to 65 kA*, 1 s	
			up to 50 kA, 3 s	
Switchgear rated currents		Circuit breakers	up to 6300 A	
		Outgoing feeders	up to 630 A	
Internal separation	Form 1 to Form 4	IEC 60439-1, Section 7.7, DIN EN 60439-1		
Surface treatment	Frame parts	Galvanized/powder-coated/wet painted		
	Enclosure	Galvanized/powder-coated/wet painted		
	Doors	Powder-coated/wet painted		
Degree of protection	to IEC 60529, EN 60529	IP 30 to IP 54		
Dimensions		Height: 2200, 2600 mm (with busbar top unit)		
		Width: 400, 600, 800, 1000, 1200 mm		
		Depth: 600, 800, 1000, 1200 mm		

^{*} Rated conditional short-circuit current I_{cc} up to 100 kA

Siemens AG

Automation and Drives
Division Low Voltage Controls and Distribution
P. O. Box 32 40, D-91050 Erlangen